

Milkar life aage badhaein

110.0 105.0 00.0 95.0

Met Invest

ULIP Fund Monthly Fund Performance

August 2021 Edition

THE LINKED INSURANCE PRODUCTS DO NOT OFFER ANY LIQUIDITY DURING THE FIRST FIVE YEARS OF THE CONTRACT. THE POLICYHOLDER WILL NOT BE ABLE TO SURRENDER/WITHDRAW THE MONIES INVESTED IN LINKED INSURANCE PRODUCTS COMPLETELY OR PARTIALLY TILL THE END OF THE FIFTH YEAR.



The month gone by - A snapshot

Global equity markets continued to rally, as accommodative policies and gradual revival in economic activities aided investor sentiments. The spread of 'Delta' variant has, so far, had limited impact in most developed markets, which have vaccinated a significant proportion of their population. However, economic activities in China moderated due to imposition of lockdown measures to control the 'Delta' variant.

Both emerging markets as well as developed markets gained 2% in August. The revival in economic activities amidst decline in Covid-19 cases coupled with strong domestic inflows enabled India to significantly outperform global markets with 11% gain in MSCI India Index.

Inflation pressures, exacerbated by continuing supply chain issues, continue to persist globally. Though major developed market central banks have indicated continuation of policy support, some emerging market central banks have initiated policy tightening.

Government focuses on capital expenditure to support economic revival

The April-June 2021 GDP data indicates that the onset of Covid-19's second wave significantly impacted economic activities. However, recent high frequency data points indicate that economic activity has now recovered to pre-pandemic levels. The significant increase in pace of vaccinations is likely to reduce the impact of disruption from a possible 'third wave'.

The Prime Minister has announced a Rs 100 lakh crores 'PM Gati Shakti Master Plan', focused on creating infrastructure. Simultaneously, a National Monetisation Pipeline has been unveiled, which will help the government raise Rs 6 lakh crores over a four-year period, by leasing existing assets. Both these initiatives will result in significant improvement in economic efficiency and support future GDP growth.

RBI reiterates monetary policy support

Although there were discussions in the Monetary Policy Committee (MPC) on the need to initiate policy normalization, the committee retained its 'accommodative' stance. In recent weeks, the RBI Governor has reiterated that the central bank will continue to focus on revival of economic growth. The July inflation has declined below RBI's threshold of 6%.

Outlook: Recent fiscal data indicates continuing improvement in central government's finances. The dovish commentary by RBI Governor has helped to calm market sentiments. Market yields are likely to trade range-bound in the near term.

Equity markets rally to record high

Nifty index was up 9%, and closed at all-time high levels, buoyed by improved global sentiments and continued momentum in domestic recovery. The acceleration in vaccinations is aiding stronger-than-expected recovery in consumption-oriented sectors. Information Technology, Fast Moving Consumer Goods (FMCG) and Telecom sectors outperformed, while Metals, Pharmaceuticals and Automobile sectors underperformed in August.

Outlook: Indian equity markets are currently being driven by three broad factors: a) strong economic growth, b) improvement in corporate performance and upgrades in earnings estimates, and c) robust equity inflows from domestic investors. We expect these factors to sustain owing to structural changes which are underway in the economy. While valuations look stretched in the near term, our outlook on equities remains positive from a medium to long term perspective.

Sanjay Kumar Chief Investment Officer



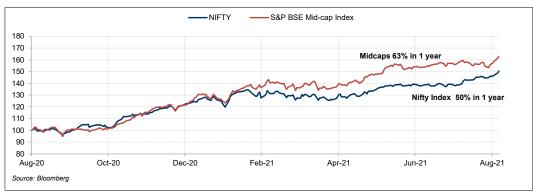
Indicators	Aug 2020	May 2021	Aug 2021	QoQ Change	YoY Change
Economic indicators					
Consumer Price Index (CPI) Inflation (%)	6.7	4.2	5.6	1.4	-1.1
Gross Domestic Product (GDP Growth) %	-24.4	1.6	20.1	18.5	44.5
Index of Industrial Production (IIP) (%)	-16.6	24.2	13.6	-10.6	30.2
Brent crude oil (USD/barrel)	45	69	73	6%	62%
Domestic Markets					
Nifty Index	11,388	15,583	17,132	10%	50%
S&P BSE Mid-cap Index	14,661	21,758	23,853	10%	63%
10-year G-Sec Yield (%)	6.1	6.0	6.2	20 bps	10 bps
30-year G-Sec Yield (%)	6.8	6.9	7.1	20 bps	30 bps
10-year AAA PSU Corporate Bond Yield (%)	6.8	6.8	6.9	10 bps	10 bps
Exchange rate (USD/INR) *	73.6	72.6	73.0	1%	-1%
Global Markets					
Dow Jones (U.S.)	28,430	34,529	35,361	2%	24%
FTSE (U.K.)	5,964	7,023	7,120	1%	19%
Nikkei 225 (Japan)	23,140	28,860	28,090	-3%	21%

Source: Central Statistics Organisation (CSO), RBI, Bloomberg. *Negative growth number signals INR appreciation against USD, while positive growth number signals depreciation.



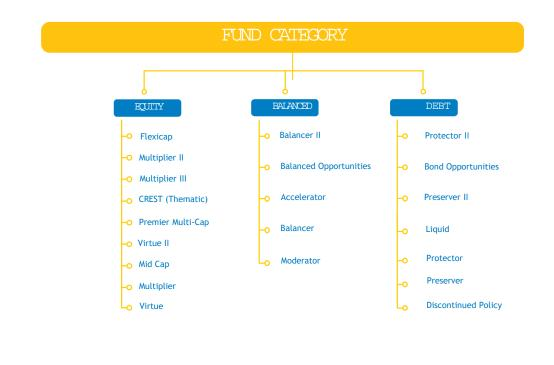














	3-year		
Aug 2021	Portfolio	Morningstar median returns	Overall Morningstar Rating
Equity			
Virtue II	20.1%	13.3%	***** (5 Star)
Mid-Cap	20.7%	12.0%	***** (5 Star)
Premier Multi-Cap	17.3%	13.3%	**** (4 Star)
Virtue	15.8%	13.3%	**** (4 Star)
Flexi Cap	12.8%	13.0%	*** (3 Star)
Multiplier III	13.3%	13.0%	*** (3 Star)
CREST (Thematic)	12.9%	13.3%	*** (3 Star)
Balanced			
Balanced Opportunities Fund	15.6%	10.5%	***** (5 Star)
Balancer II	11.1%	10.5%	*** (3 Star)
Debt			
Bond Opportunities Fund	9.2%	8.8%	*** (3 Star)
Preserver II	8.7%	8.8%	*** (3 Star)

Source: Morningstar

Notes:
 Morningstar Rating is based on Morningstar Risk-Adjusted Return (MRAR) framework. MRAR is a measure of fund's past performance after adjusting for risk.
 The above Morningstar Rating is as of July 31, 2021

- Morningstar rating methodology: Morningstar sets the distribution of funds across the rating levels, assigning three/five star ratings as follows:

 1. All funds in the category are sorted by MRAR % Rank for the respective time period in descending order.

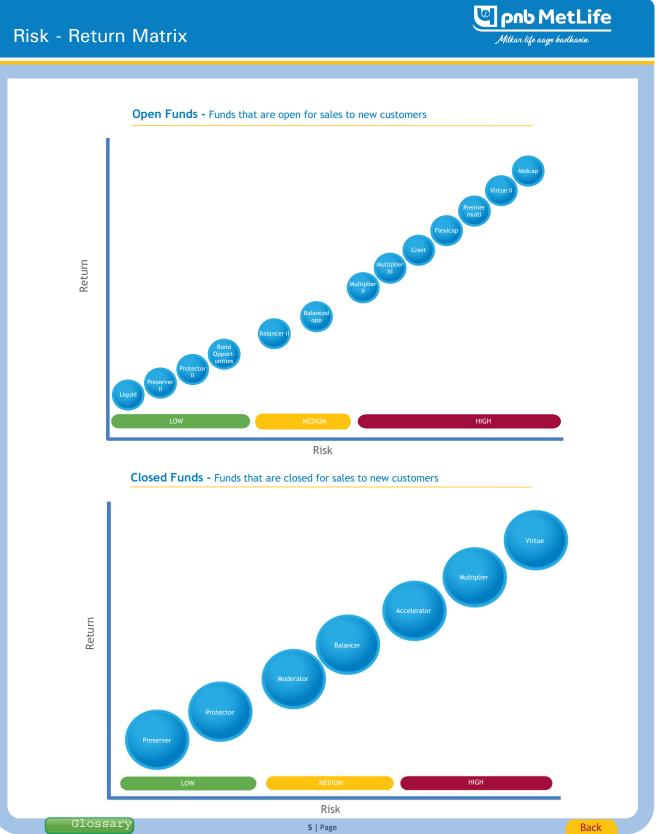
 2. Starting with the highest MRAR % Rank, those in the top 10% of such funds receive a 5-star rating.

 3. The next 22.5% (i.e., ranking below the top 10% and up to the top 32.5%) of funds receive a 4-star rating, and the following 35% (i.e., ranking below the top 32.5% and up to the top 67.5%) of funds receive a 3-star rating.

 5. The remaining funds (i.e., the bottom 10% of the category) receive a 1-star rating.







pnb MetLife

SFIN No: ULIF01315/12/09FLEXICAPFN117

F&U

60-100%

0-40%

As on August 31, 2021

Actual

99.0% 1.0%

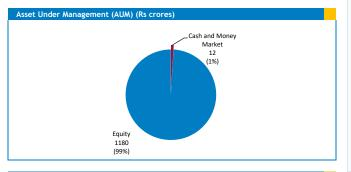
Flexi Cap (Open Fund)

Investment Objective: To generate long-term capital appreciation from an actively managed portfolio of diversified stocks across the market capitalization spectrum,

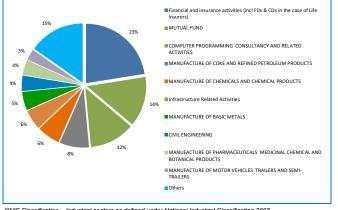
Investment Philosophy: The fund will target 100% investments in Equities to meet the stated objectives.

Portfolio Return As on August :						31, 2021	
Determine	Absolute	e Return	CAGR Return				
Returns	Last 1 Month	Last 6 Months	Last 1 Year	Last 2 Years	Last 3 Years	Since 05-Jan-10	Since Inception
Portfolio return	6.1%	19.4%	53.0%	25.3%	12.8%	11.0%	11.0%
Benchmark*	7.4%	18.8%	53.7%	26.6%	13.6%	10.9%	11.4%
Note: Past returns are not indicative of future performance.							

* Benchmark return has been computed by applying benchmark weightages on S&P BSE 200 for Equity



Sector Allocation (As per NIC Classification**)



**NIC Classification – Industrial sectors as defined under National Industrial Classification 2008

Fund Details	
Fund Manager	Funds managed by the Fund Manager
Amit Shah	Equity - 6 Debt - 0 Balanced -2
AUM as on 31-08-2021	NAV as on 31-08-2021
Rs. 1192 crore	Rs. 34.0421

Asset Classe Equity Cash & Money Market

Portfolio Components

Security	Net Assets
TOP 10 EQUITY SECURITIES	
INFOSYS LTD.	6.8%
RELIANCE INDUSTRIES LTD.	6.6%
I C I C I BANK LTD.	4.3%
HOUSING DEVELOPMENT FINANCE CORPN. LTD.	3.7%
LARSEN & TOUBRO LTD.	3.4%
H D F C BANK LTD.	3.3%
SBI NIFTY BANK ETF	3.1%
NIPPON INDIA BANK BEES ETF	2.7%
BHARTI AIRTEL LTD.	2.7%
NIPPON INDIA NIFTY IT ETF	2.5%
Others	59.8%
TOTAL	99.0 %
CASH AND MONEY MARKET	1.0%
PORTFOLIO TOTAL	100.0%



Pnb MetLife Milkan life aage badhaein

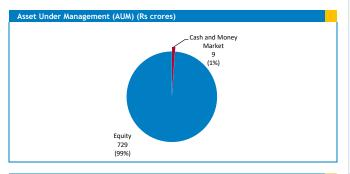
Multiplier II (Open Fund)

Investment Objective: To generate long term capital appreciation by investing in diversified equities.

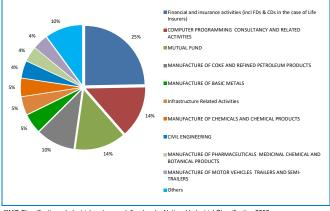
Investment Philosophy: The fund will target 100% investments in Equities to meet the stated objectives.

Portfolio Return As on Au						As on August	31, 2021
Determine	Absolute	e Return	CAGR Return				
Returns	Last 1 Month	Last 6 Months	Last 1 Year	Last 2 Years	Last 3 Years	Since 05-Jan-10	Since Inception
Portfolio return	7.4%	16.7%	52.8%	25.4%	13.5%	10.2%	10.1%
Benchmark*	8.7%	17.9%	50.4%	24.7%	13.6%	10.6%	11.1%
Note: Past returns are not indicative of future performance.							

* Benchmark return has been computed by applying benchmark weightages on Nifty 50 for Equity



Sector Allocation (As per NIC Classification**)



**NIC Classification – Industrial sectors as defined under National Industrial Classification 2008

Fund Details	
Fund Manager	Funds managed by the Fund Manager
Amit Shah	Equity - 6 Debt - 0 Balanced -2
AUM as on 31-08-2021	NAV as on 31-08-2021
Rs. 738 crore	Rs. 30.8713

F&U Ad	ctual
0-100%	98.8%
0-40%	1.2%
	0-100%

Portfolio Components

Security	Net Assets
TOP 10 EQUITY SECURITIES	
RELIANCE INDUSTRIES LTD.	8.4%
INFOSYS LTD.	7.2%
I C I C I BANK LTD.	5.7%
HOUSING DEVELOPMENT FINANCE CORPN. LTD.	5.0%
H D F C BANK LTD.	4.6%
LARSEN & TOUBRO LTD.	4.6%
SBI NIFTY BANK ETF	4.0%
BHARTI AIRTEL LTD.	3.4%
TATA CONSULTANCY SERVICES LTD.	3.1%
I T C LTD.	3.0%
Others	49.9%
TOTAL	98.8%
CASH AND MONEY MARKET	1.2%
PORTFOLIO TOTAL	100.0%



As on August 31, 2021 SFIN No: ULIF01115/12/09MULTIPLIE2117

Milkar life aage badhaein

SFIN No: ULIF01809/10/15MULTIPLIE3117

As on August 31, 2021


Multiplier III Fund (Open Fund)

Investment Objective: To generate long term capital appreciation by investing in diversified equities (predominantly large caps).

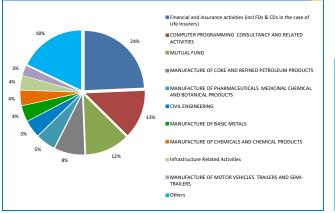
Investment Philosophy: The fund will target 100% investments in Equities to meet the stated objectives.

Portfolio Return					As on A	ugust 31, 2021
Determine	Absolute	e Return		CA	GR Return	
Returns	Last 1 Month	Last 6 Months	Last 1 Year	Last 2 Years	Last 3 Years	Since Inception
Portfolio return	5.9%	19.5%	55.1%	26.1%	13.3%	13.9%
Benchmark*	8.7%	17.9%	50.4%	24.7%	13.6%	14.5%

* Benchmark return has been computed by applying benchmark weightages on Nifty 50



Sector Allocation (As per NIC Classification**)



**NIC Classification – Industrial sectors as defined under National Industrial Classification 2008

Fund Details	
Fund Manager	Funds managed by the Fund Manager
Amit Shah	Equity - 6 Debt - 0 Balanced -2
AUM as on 31-08-2021	NAV as on 31-08-2021
Rs. 26 crore	Rs. 19.4425

Asset Classes	F&U	Actual
Equities	60-100%	98.5%
Money Market Instruments	0-40%	1.5%

Portfolio Components

Security	Net Assets
TOP 10 EQUITY SECURITIES	
RELIANCE INDUSTRIES LTD.	7.2%
INFOSYS LTD.	6.1%
I C I C I BANK LTD.	5.0%
H D F C BANK LTD.	4.1%
LARSEN & TOUBRO LTD.	3.4%
HOUSING DEVELOPMENT FINANCE CORPN. LTD.	3.3%
KOTAK BANKING ETF	3.0%
BHARTI AIRTEL LTD.	2.8%
NIPPON INDIA NIFTY IT ETF	2.6%
TATA CONSULTANCY SERVICES LTD.	2.6%
Others	58.4%
TOTAL	98.5 %
CASH AND MONEY MARKET	1.5%
PORTFOLIO TOTAL	100.0%



🖳 pnb MetLife

Ailkar life aage badhaein

SFIN No: ULIF02201/01/18CRESTTHEMF117

As on August 31, 2021

100.0%


CREST (THEMATIC FUND) (Open Fund)

Investment Objective: To generate wealth by investing in companies which will benefit from the present evolving economic environment such as rising consumerism (C), strengthening government reforms (RE), increasing contribution of services (S) in the economy and new technologies (T).

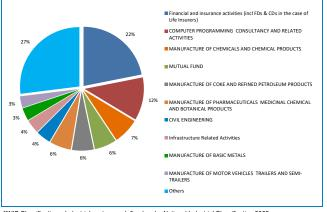
Investment Philosophy: The fund will target 100% investments in Equities to meet the stated objectives

Portfolio Return					As on A	ugust 31, 2021
Deturne	Absolute	e Return		CA	GR Return	
Returns	Last 1	Last 6	Last 1	Last 2	Last 3	Since
	Month	Months	Year	Years	Years	Inception
Portfolio return	4.2%	21.7%	56.3%	25.9%	12.9%	15.5%
Benchmark*	7.7%	19.1%	52.0%	24.9%	12.4%	14.8%

Note: Past returns are not indicative of future performance. * Benchmark return has been computed by applying benchmark weightages on Nifty 50 (2/3rd) and Nifty Next 50 (1/3rd) for Equity



Sector Allocation (As per NIC Classification**)



**NIC Classification – Industrial sectors as defined under National Industrial Classification 2008

Fund Details Fund Manager Fund Manager Funds managed by the Fund Manager Amit Shah Equity - 6 | Debt - 0 | Balanced -2 AUM as on 31-08-2021 NAV as on 31-08-2021 Bs. 17 crore Bs. 16.4142

N3. 17 CIVIE	KS. 10	+142	
Asset Classes	F&U	Actual	
Equities	60%-100%	98.6%	
Debt	0%	0.0%	
Money Market	0%-40%	1.4%	

Portfolio Components Security Net Assets **TOP 10 EQUITY SECURITIES** I C I C I BANK LTD. 4.7% INFOSYS LTD. 4.6% RELIANCE INDUSTRIES LTD. 4.6% H D F C BANK LTD. 2.8% LARSEN & TOUBRO LTD. 2.4% NIPPON INDIA BANK BEES ETF 2.2% AXIS BANK LTD. 2.1% TATA STEEL LTD. 1.7% STATE BANK OF INDIA 1.6% BHARTI AIRTEL LTD. 1.6% Others 70.3% TOTAL 98.6% CASH AND MONEY MARKET 1.4%

PORTFOLIO TOTAL



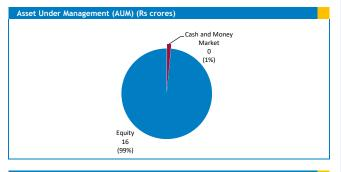
Premier Multi-Cap Fund (Open Fund)

Investment Objective: To generate wealth by investing in companies across market capitalisation spectrum with a blend of large-cap and mid-cap companies.

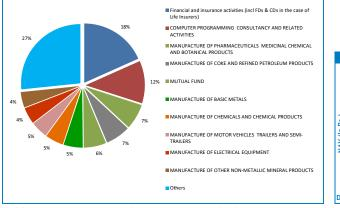
Investment Philosophy: The fund will target 100% investments in Equities to meet the stated objectives

Portfolio Return					As on A	ugust 31, 2021
Deturne	Absolute	e Return		CA	GR Return	
Returns	Last 1 Month	Last 6 Months	Last 1 Year	Last 2 Years	Last 3 Years	Since Inception
Portfolio return	3.7%	20.8%	58.0%	31.5%	17.3%	19.3%
Benchmark*	6.5%	19.6%	55.6%	27.6%	13.5%	15.3%

Note: Past returns are not indicative of future performance. * Benchmark return has been computed by applying benchmark weightages on BSE 500



Sector Allocation (As per NIC Classification**)



**NIC Classification – Industrial sectors as defined under National Industrial Classification 2008

🖳 pnb MetLife

Milkar life aage badhaei.

As on August 31, 2021 SFIN No: ULIF02101/01/18MULTICAPFN117

Fund Details	
Fund Manager	Funds managed by the Fund Manager
Shashikant Wavhal	Equity - 1 Debt - 0 Balanced -3
AUM as on 31-08-2021	NAV as on 31-08-2021
Rs. 16 crore	Rs. 18.4001

Asset Classes	F&U	Actual
Equities	60%-100%	98.5%
Debt	0%	0.0%
Money Market	0%-40%	1.5%

Portfolio Components	
Security	Net Assets
TOP 10 EQUITY SECURITIES	
RELIANCE INDUSTRIES LTD.	6.3%
I C I C I BANK LTD.	4.6%
INFOSYS LTD.	4.3%
LARSEN & TOUBRO LTD.	2.7%
TATA STEEL LTD.	2.3%
STATE BANK OF INDIA	2.1%
NIPPON INDIA BANK BEES ETF	1.8%
SBI NIFTY BANK ETF	1.8%
AXIS BANK LTD.	1.7%
DIXON TECHNOLOGIES (INDIA) LTD.	1.6%
Others	69.3%
TOTAL	98.5%
CASH AND MONEY MARKET	1.5%
PORTFOLIO TOTAL	100.0%



🖳 pnb MetLife

SFIN No: ULIF01215/12/09VIRTUE2FND117

As on August 31, 2021


Virtue II (Open Fund)

Investment Objective: To generate long term capital appreciation by investing in diversified equities of companies promoting healthy life style and enhancing quality of life.

Investment Philosophy: The fund will target 100% investments in Equities to meet the stated objectives.

Portfolio Return					As on A	ugust 31, 2021
	Absolute Return			CA	GR Return	
Returns	Last 1 Month	Last 6 Months	Last 1 Year	Last 2 Years	Last 3 Years	Since Inception
Portfolio return	4.3%	28.4%	62.9%	37.7%	20.1%	13.5%

Note: Past returns are not indicative of future performance.



COMPUTER PROGRAMMING CONSULTANCY AND RELATED ACTIVITIES

MANUFACTURE OF CHEMICALS AND CHEMICAL PRODUCTS

Infrastructure Related Activities

MANUFACTURE OF BASIC METALS

MANUFACTURE OF ELECTRICAL EQUIPMENT

MUTUAL FUND

CIVIL ENGINEERING

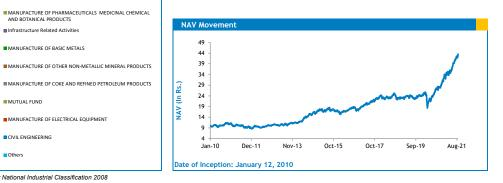
Others

Fund Details	
Fund Manager	Funds managed by the Fund Manager
Amit Shah	Equity - 6 Debt - 0 Balanced -2
AUM as on 31-08-2021	NAV as on 31-08-2021
Rs. 1068 crore	Rs. 43.6542

Asset Classes	F&U	Actual
Equities	60-100%	98.3%
Money Market Instruments	0-40%	1.7%

Portfolio Components

Security	Net Assets
TOP 10 EQUITY SECURITIES	
NIPPON INDIA NIFTY IT ETF	4.4%
RELIANCE INDUSTRIES LTD.	4.3%
INFOSYS LTD.	3.1%
BHARTI AIRTEL LTD.	2.4%
LARSEN & TOUBRO LTD.	2.4%
TATA STEEL LTD.	2.1%
HINDUSTAN UNILEVER LTD.	1.9%
HINDALCO INDUSTRIES LTD.	1.8%
ORACLE FINANCIAL SERVICES SOFTWARE LTD.	1.7%
TATA CONSULTANCY SERVICES LTD.	1.6%
Others	72.6%
TOTAL	98.3%
CASH AND MONEY MARKET	1.7%
PORTFOLIO TOTAL	100.0%



**NIC Classification – Industrial sectors as defined under National Industrial Classification 2008

12%

10%

12%

6%

6%

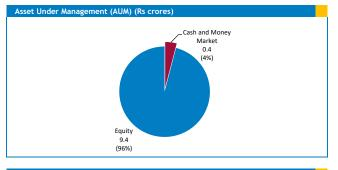
Mid Cap Fund (Open Fund)

Investment Objective: To provide long term capital appreciation from an actively managed portfolio of diversified stocks from the midcap segment of the market

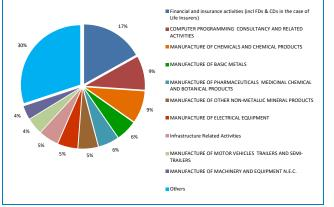
Investment Philosophy: The fund will target 100% investments in Equities to meet the stated objectives

Portfolio Return	н. 1997 — П. 1997 — П. 1 1997 — П. 1997 — П. 1				As on A	ugust 31, 2021
Determine	Absolute	e Return		CA	GR Return	
Returns	Last 1 Month	Last 6 Months	Last 1 Year	Last 2 Years	Last 3 Years	Since Inception
Portfolio return	0.5%	28.1%	80.7%	41.8%	20.7%	20.0%
Benchmark*	3.3%	19.4%	62.7%	33.1%	12.2%	12.2%

* Benchmark return has been computed by applying benchmark weightages on S&P BSE Midcap Index



Sector Allocation (As per NIC Classification**)



**NIC Classification – Industrial sectors as defined under National Industrial Classification 2008

🖳 pnb MetLife

Milkar life aage badhaei.

SFIN No: ULIF02501/01/18MIDCAPFUND117

As on August 31, 2021

Fund Details	
Fund Manager	Funds managed by the Fund Manager
Amit Shah	Equity - 6 Debt - 0 Balanced -2
AUM as on 31-08-2021	NAV as on 31-08-2021
Rs. 9.8 crore	Rs. 18.7622

Asset Classes	F&U	Actual
Equities	60%-100%	95.9%
Debt	0%	0.0%
Money Market	0%-40%	4.1%

Portfolio Components

Security	Net Asset
TOP 10 EQUITY SECURITIES	
APOLLO HOSPITALS ENTERPRISE LTD.	2.0%
MPHASIS LTD.	1.9%
BIRLA CORPORATION LTD.	1.8%
TATA POWER CO. LTD.	1.8%
BHARAT FORGE LTD.	1.7%
CROMPTON GREAVES CONSUMER ELECTRICAL	1.7%
STEEL AUTHORITY OF INDIA LTD.	1.7%
ORACLE FINANCIAL SERVICES SOFTWARE LTD.	1.6%
BAJAJ CONSUMER CARE LTD.	1.6%
DEEPAK NITRITE LTD	1.5%
Others	78.7%
TOTAL	95.9 %
CASH AND MONEY MARKET	4.1%
PORTFOLIO TOTAL	100.0%



<mark>ໃງ pnb MetLife</mark>

SFIN No: ULIF01015/12/09BALANCER2F117

As on August 31, 2021

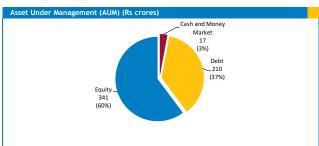
Balancer II (Open Fund)

Investment Objective: To generate capital appreciation and current income, through a judicious mix of investments in equities and fixed income securities.

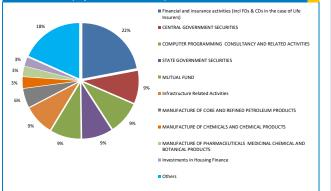
Investment Philosophy: The fund will target 50% investments in Equities and 50% investments in Government ${\rm t\!c}$ other debt securities to meet the stated objectives.

Portfolio Return						As on August	: 31, 2021
	Absolut	e Return			CAGR Re	turn	
Returns	Last 1 Month	Last 6 Months	Last 1 Year	Last 2 Years	Last 3 Years	Since 05-Jan-10	Since Inception
Portfolio return	4.0%	12.2%	28.8%	16.6%	11.1%	9.2%	9.2%
Benchmark*	4.8%	11.0%	28.0%	16.7%	11.8%	9.5%	9.8%

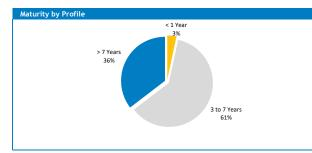
Note: Past returns are not indicative of future performance. * Benchmark return has been computed by applying benchmark weightages on CRISIL Composite Bond Fund Index for Debt and Nitry 50 for Equity



Sector Allocation (As per NIC Classification**)



**NIC Classification – Industrial sectors as defined under National Industrial Classification 2008
Credit Rating Profile
AA+
AA
AAA
AAA
AAA
31%
Government
Securities
50%



Fund Details				
Fund Manager	Funds managed	by the Fund Manager		
Amit Shah	Equity - 6 Debt - 0 Balanced -2			
Deb Bhattacharya	Equity - 2 Debt - 8 Balanced -8			
AUM as on 31-08-2021	NAV as on 31-08-2021	Modified Duration (Debt and Money Market)		
Rs. 568 crore	Rs. 27.9271	4.9		

Asset Classes	F&U	Actual
Government & Other Debt Securities	0-60%	36.9%
Equity	0-60%	60.2%
Cash & Money Market	0-40%	2.9%

Portfolio Compo

Rating Net Assets Security TOP 10 GOVERNMENT SECURITIES 8.08% SDL 2028 Sovereign 2.9% 5.15% GOI 2025 2.6% Sovereign 6.64% GOI 2035 2.6% Sovereign 9.2% GOI 2030 2.1% Sovereign 7.62% SDL 2027 Sovereign 1.9% 6.22% GOI 2035 Sovereign 1.1% 8.38% SDL 2026 Sovereign 1.0% 8.27% SDL 2026 Sovereign 1.0% 8.25% SDL 2025 Sovereign 1.0% 6.97% SDL 2028 Sovereign 0.9% 1.5% Others TOTAL 18.4% TOP 10 CORPORATE BONDS INDIABULLS HOUSING FINANCE LTD 3.9% AA POWER GRID CORPN. OF INDIA LTD. ΔΔΔ 3.8% SHRIRAM TRANSPORT FINANCE CO. LTD. AA+ 2 9% L I C HOUSING FINANCE LTD. AAA 1.9% EDELWEISS BHARAT BOND ETF -APRIL 2031 AAA 1.8% RURAL ELECTRIFICATION CORPN. LTD. AAA 1.0% SUNDARAM FINANCE LTD AAA 1.0% POWER FINANCE CORPN. LTD. 0.9% AAA HOUSING DEVELOPMENT FINANCE CORPN. LTD. AAA 0.7% IDFC FIRST BANK LIMITED AA 0.3% 0.3% Others TOTAL 18.5% **TOP 10 EQUITY SECURITIES** RELIANCE INDUSTRIES LTD. 4 5% INFOSYS LTD. 4.5% I C I C I BANK LTD. 2.9% NIPPON INDIA BANK BEES ETF 2.2% LARSEN & TOUBRO LTD. 2.0% SBI NIFTY BANK ETF 1.9% ICICI PRUDENTIAL NIFTY BANK ETF 1.8% HOUSING DEVELOPMENT FINANCE CORPN. LTD. 1.8% H D F C BANK I TD 1 6% TATA CONSULTANCY SERVICES LTD. 1.6% Others 35.4% TOTAL 60.2% CASH AND MONEY MARKET 2.9% PORTFOLIO TOTAL 100.0%



13 | Page

lilkar life aage badhaein

SFIN No: ULIF02301/01/18BALANCEOPP117

As on August 31, 2021

Balanced Opportunities Fund (Open Fund)

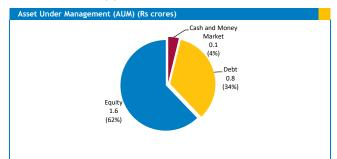
Investment Objective: To generate capital appreciation and current income through a judicious mix of investments in equities and fixed income securities.

Investment Philosophy: The fund will target 60% investments in Equities and 40% investments in Debt securities to meet the stated objectives

Portfolio Return					As on A	ugust 31, 2021	
Deturne	Absolut	e Return		CA	GR Return		
Returns	Last 1 Month	Last 6 Months	Last 1 Year	Last 2 Years	Last 3 Years	Since Inception	
Portfolio return Benchmark*	2.5% 4.3%	16.2% 13.4%	39.8% 35.6%	23.5% 20.2%	15.6% 12.1%	16.3% 12.9%	

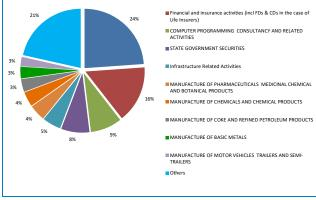
Note: Past returns are not indicative of future performance.

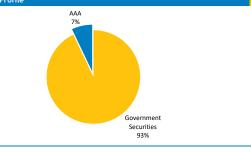
* Benchmark return has been computed by applying benchmark weightages on CRISIL Composite Bond Fund Index for Debt and BSE 500 for Equity

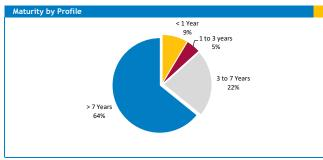


Sector Allocation (As per NIC Classification**)

CENTRAL GOVERNMENT SECURITIES







Fund Details				
Fund Manager	Funds managed	by the Fund Manager		
Amit Shah	Equity - 6 Debt - 0 Balanced -2			
Deb Bhattacharya	Equity - 2 Debt - 8 Balanced -8			
AUM as on 31-08-2021	NAV as on 31-08-2021	Modified Duration (Debt and Money Market)		
Rs. 2.5 crore	Rs. 16.8494	5.6		

Equities 40%-75% 62.2% Debt 25%-60% 34.0%	
Debt 25%-60% 34.0%	
Money Market 0%-35% 3.8%	

Security	Rating	Net Assets
GOVERNMENT SECURITIES		
6.1% GOI 2031	Sovereign	10.0%
6.64% GOI 2035	Sovereign	6.0%
7.29% SDL 2026	Sovereign	5.5%
7.26% GOI 2029	Sovereign	4.3%
7.88% GOI 2030	Sovereign	3.6%
7.99% SDL 2025	Sovereign	2.2%
TOTAL		31.6%
CORPORATE BONDS		
INDIAN RAILWAY FINANCE CORPN. LTD.	AAA	1.7%
BAJAJ FINANCE LTD.	AAA	0.7%
TOTAL		2.4%
TOP 10 EQUITY SECURITIES		
INFOSYS LTD.		3.2%
H D F C BANK LTD.		3.0%
RELIANCE INDUSTRIES LTD.		2.8%
I C I C I BANK LTD.		2.4%
BHARTI AIRTEL LTD.		1.2%
STATE BANK OF INDIA		1.1%
AXIS BANK LTD.		1.0%
LARSEN & TOUBRO LTD.		1.0%
HINDALCO INDUSTRIES LTD.		0.9%
BIRLASOFT LIMITED		0.9%
Others		44.6%
TOTAL		62.2%
CASH AND MONEY MARKET		3.8%
PORTFOLIO TOTAL		100.0%



Milkar life aage badkaein

SFIN No: ULIF00915/12/09PROTECTOR2117

As on August 31, 2021

Protector II (Open Fund)

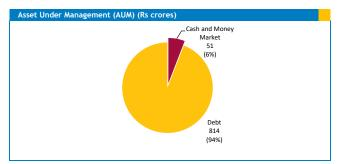
Investment Objective: To earn regular income by investing in high quality fixed income securities

Investment Philosophy: The fund will target 100% investments in Government $\hat{\textbf{t}}$ other debt securities to meet the stated objectives

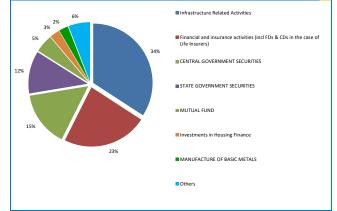
Portfolio Return					As on A	ugust 31, 2021
Determine	Absolut	e Return		CA	GR Return	
Returns	Last 1 Month	Last 6 Months	Last 1 Year	Last 2 Years	Last 3 Years	Since Inception
Portfolio return	1.0%	3.5%	4.4%	5.3%	6.8%	7.5%
Benchmark*	0.9%	4 1%	5 5%	8 2%	9.9%	8 2%

Note: Past returns are not indicative of future performance.

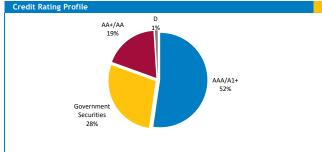
* Benchmark return has been computed by applying benchmark weightages on CRISIL Composite Bond Fund Index for Debt

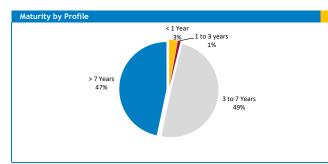


Sector Allocation (As per NIC Classification**)



**NIC Classification – Industrial sectors as defined under National Industrial Classification 2008



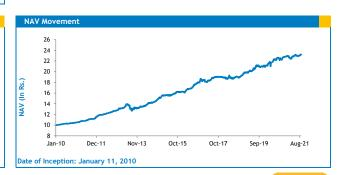


Fund Details			
Fund Manager	Funds managed	by the Fund Manager	
Deb Bhattacharya	Equity - 2 Debt - 8 Balanced -8		
AUM as on 31-08-2021	NAV as on 31-08-2021	Modified Duration (Debt and Money Market)	
Rs. 865 crore	Rs. 23.2384	5.1	

Asset Classes	F&U	Actual
Government & Other Debt Securities	60-100%	94.1%
Cash & Money Market	0-40%	5.9%

Portfolio	Components
FULLULU	components

Security	Rating	Net Assets
TOP 10 GOVERNMENT SECURITIES		
8.17% GOI 2044	Sovereign	2.9%
8% SDL 2030	Sovereign	2.5%
7.8% SDL 2030	Sovereign	2.5%
6.19% GOI 2034	Sovereign	2.1%
6.79% GOI 2029	Sovereign	2.1%
7.61% GOI 2030	Sovereign	1.9%
7.83% SDL 2030	Sovereign	1.8%
6.1% GOI 2031	Sovereign	1.7%
8.05% SDL 2028	Sovereign	1.2%
7.72% GOI 2055	Sovereign	1.2%
Others		6.7%
TOTAL		26.6%
	AAA	
SIKKA PORTS & TERMINALS LTD.	AAA	8.8%
INDIABULLS HOUSING FINANCE LTD	AA	6.9%
INDIAN RAILWAY FINANCE CORPN. LTD.	AAA	6.8%
RURAL ELECTRIFICATION CORPN. LTD.	AAA	4.9%
IDFC FIRST BANK LIMITED	AA	4.4%
N H P C LTD.	AAA	4.4%
N T P C LTD.	AAA	4.2%
BAJAJ FINANCE LTD.	AAA	3.8%
SHRIRAM TRANSPORT FINANCE CO. LTD.	AA+	3.6%
L&T INFRA DEBT FUND LTD	AAA	3.2%
Others		16.5%
TOTAL		67.5%
CASH AND MONEY MARKET		5.9%
PORTFOLIO TOTAL		100.0%



Milkar life cage badhaein

SFIN No: ULIF02401/01/18BONDOPPORT117

As on August 31, 2021

Bond Opportunities Fund (Open Fund)

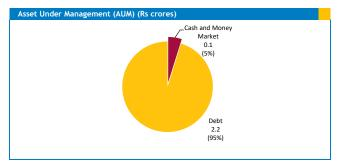
Investment Objective: To provide higher accrual along with safety arising from high allocation to corporate bonds. The fund will invest up to 100% of the corpus in debt and money market securities

Investment Philosophy: The fund will target 100% investments in Debt securities to meet the stated objectives

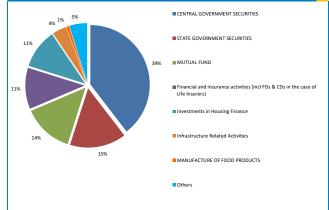
Portfolio Return As on August 31, 2021						ugust 31, 2021
Determine	Absolut	e Return	CAGR Return			
Returns	Last 1 Month	Last 6 Months	Last 1 Year	Last 2 Years	Last 3 Years	Since Inception
Portfolio return	1.0%	3.6%	5.1%	6.9%	9.2%	8.1%
Benchmark*	0.9%	4.1%	5.5%	8.2%	9.9%	8.9%

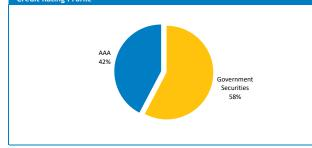
Note: Past returns are not indicative of future performance.

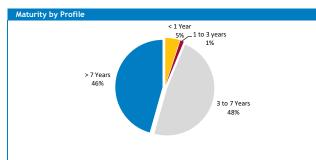
* Benchmark return has been computed by applying benchmark weightages on CRISIL Composite Bond Fund Index



Sector Allocation (As per NIC Classification**)



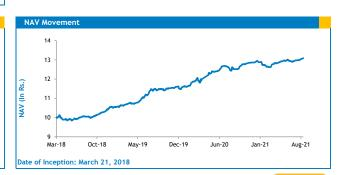




Fund Details		
Fund Manager Deb Bhattacharya		by the Fund Manager ot - 8 Balanced -8
AUM as on 31-08-2021	NAV as on 31-08-2021	Modified Duration (Debt and Money Market)
Rs. 2.3 crore	Rs. 13.0975	4.9

Asset Classes	F&U	Actual
Equities	0%	0.0%
Debt	80%-100%	95.2%
Money Market	0%-20%	4.8%

Security	Rating	Net Assets
GOVERNMENT SECURITIES		
5.15% GOI 2025	Sovereign	12.8%
7.29% SDL 2026	Sovereign	11.3%
6.1% GOI 2031	Sovereign	10.7%
7.17% GOI 2028	Sovereign	6.8%
7.26% GOI 2029	Sovereign	5.0%
8.17% SDL 2025	Sovereign	4.0%
6.64% GOI 2035	Sovereign	2.1%
6.19% GOI 2034	Sovereign	2.1%
TOTAL		54.9%
EDELWEISS BHARAT BOND ETF -APRIL 2031 HOUSING DEVELOPMENT FINANCE CORPN. LTD.	AAA AAA	9.0% 8.5%
CORPORATE BONDS EDELWEISS BHARAT BOND ETF -APRIL 2031	ΑΑΑ	9.0%
BAJAJ FINANCE LTD.		6.4%
NATIONAL BANK FOR AGRICULTURE & RURAL DEVLP.		4.9%
EDELWEISS BHARAT BOND ETF -APRIL 2025	ΔΑΑ	4.6%
POWER FINANCE CORPN. LTD.	AAA	3.4%
L I C HOUSING FINANCE LTD.	AAA	2.3%
BRITANNIA INDUSTRIES LTD.	AAA	0.7%
INDIAN RAILWAY FINANCE CORPN. LTD.	AAA	0.5%
TOTAL		40.3%
CASH AND MONEY MARKET		4.8%
PORTFOLIO TOTAL		100.0%



Milkar life aage badhaein

SFIN No: ULIF00815/12/09PRESERVER2117

As on August 31, 2021

Preserver II (Open Fund)

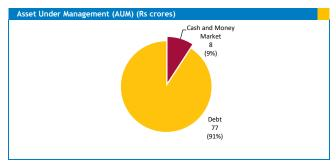
Investment Objective: To generate income at a level consistent with preservation of capital, through investments in securities issued or guaranteed by central and state Governments.

Investment Philosophy: The fund will target 100% investments in Government & Govt. Guaranteed Securities to meet the stated objectives

Portfolio Return As on August 31, 202						ugust 31, 2021
Datasa	Absolute	e Return	CAGR Return			
Returns	Last 1 Month	Last 6 Months	Last 1 Year	Last 2 Years	Last 3 Years	Since Inception
Portfolio return	1.0%	3.6%	5.0%	6.6%	8.7%	7.5%
Benchmark*	1.1%	4.4%	6.5%	8.2%	10.3%	8.7%

Note: Past returns are not indicative of future performance.

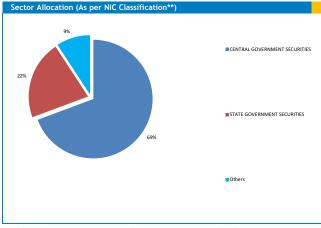
* Benchmark return has been computed by applying benchmark weightages on ISEC Mibex for Government & Govt. Guaranteed Securities

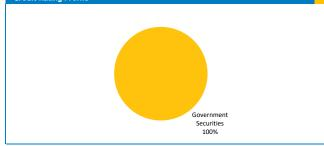


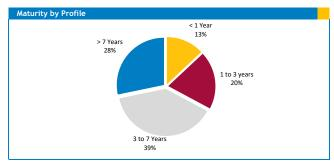


Asset Classes	F&U	Actual
Govt & Govt Guaranteed Secs	60-100%	90.8%
Money Market Investments	0-40%	9.2%

Security	Rating	Net Assets
TOP 10 GOVERNMENT SECURITIES		
7.35% GOI 2024	Sovereign	17.5%
5.15% GOI 2025	Sovereign	16.3%
8% SDL 2030	Sovereign	8.8%
7.69% GOI 2043	Sovereign	6.3%
7.59% GOI 2026	Sovereign	6.3%
7.2% SDL 2027	Sovereign	6.1%
6.18% GOI 2024	Sovereign	6.1%
5.63% GOI 2026	Sovereign	5.8%
6.64% GOI 2035	Sovereign	5.7%
6.1% GOI 2031	Sovereign	5.2%
Others		6.6%
TOTAL		90.8%
CASH AND MONEY MARKET		9.2%
PORTFOLIO TOTAL		100.0%









lilkar life aage badhaein

SFIN No: ULIF01909/10/15LIQUIDFUND117

pnb MetLife

As on August 31, 2021

Liquid Fund (Open Fund)

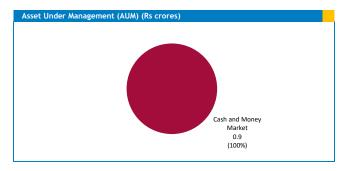
Investment Objective: To generate stable returns by investing in very short term debt and money market instruments.

Investment Philosophy: The fund will target 100% investments in Government & other debt securities to meet the stated objectives.

Portfolio Return As on August 31, 202					ugust 31, 2021	
Deturne	Absolute	e Return	CAGR Return			
Returns	Last 1 Month	Last 6 Months	Last 1 Year	Last 2 Years	Last 3 Years	Since Inception
Portfolio return	0.2%	1.1%	2.1%	2.7%	3.8%	4.2%
Benchmark*	0.3%	1.6%	3.2%	3.6%	4.5%	5.1%

Note: Past returns are not indicative of future performance.

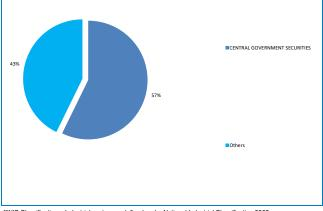
* Benchmark return has been computed by applying benchmark weightages on CRISIL Overnight Index

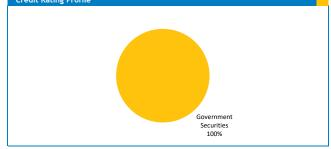


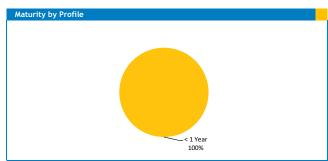


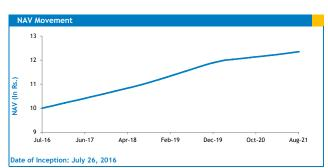
Asset Classes	F&U	Actual
Money Market Instruments	0-100%	100.0%
Portfolio Components		
Security		Net Assets
CASH AND MONEY MARKET		100.0%
PORTFOLIO TOTAL		100.0%

Sector Allocation (As per NIC Classification**)









Milkar life aage badhaein

SFIN No: ULIF00625/01/05MULTIPLIER117

As on August 31, 2021


Multiplier (Closed Fund)

Investment Objective: To generate long term capital appreciation by investing in diversified equities.

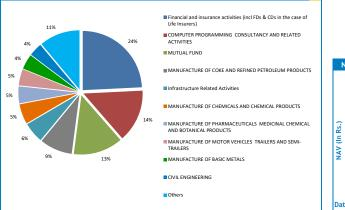
Investment Philosophy: The fund will target 100% investments in Equities to meet the stated objectives.

Portfolio Return			As on August 31, 2021				
	Absolute	e Return	CAGR Return				
Returns	Last 1 Month	Last 6 Months	Last 1 Year	Last 2 Years	Last 3 Years	Since Inception	
Portfolio return	7.2%	16.1%	52.8%	25.1%	12.9%	12.2%	
Benchmark*	8.7%	17.9%	50.4%	24.7%	13.6%	13.6%	

Note: Past returns are not indicative of future performance. * Benchmark return has been computed by applying benchmark weightages on Nifty 50 for Equity



Sector Allocation (As per NIC Classification**)



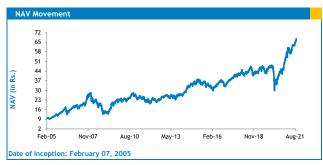
**NIC Classification – Industrial sectors as defined under National Industrial Classification 2008

Fund Details	
Fund Manager	Funds managed by the Fund Manager
Deb Bhattacharya	Equity - 2 Debt - 8 Balanced -8
AUM as on 31-08-2021	NAV as on 31-08-2021
Rs. 1484 crore	Rs. 67.7065

Asset Classes	F&U	Actual
Listed Equities	80-100%	99.3%
Money Market Investments	0-40%	0.7%

Portfolio Components

Security	Net Assets
TOP 10 EQUITY SECURITIES	
RELIANCE INDUSTRIES LTD.	7.4%
INFOSYS LTD.	7.3%
HOUSING DEVELOPMENT FINANCE CORPN. LTD.	5.1%
I C I C I BANK LTD.	4.8%
SBI NIFTY BANK ETF	4.3%
H D F C BANK LTD.	4.2%
LARSEN & TOUBRO LTD.	3.6%
I T C LTD.	3.5%
KOTAK BANKING ETF	3.1%
TATA CONSULTANCY SERVICES LTD.	2.9%
Others	53.1%
TOTAL	99.3%
CASH AND MONEY MARKET	0,7%
PORTFOLIO TOTAL	100.0%



🖳 pnb MetLife

SFIN No: ULIF00719/02/08VIRTUEFUND117

As on August 31, 2021


Virtue (Closed Fund)

Investment Objective: To generate long term capital appreciation by investing in diversified equities of companies promoting healthy life style and enhancing quality of life.

Investment Philosophy: The fund will target 100% investments in Equities to meet the stated objectives.

Portfolio Return	ortfolio Return As on August 31, 202					ugust 31, 2021
Datasa	Absolute	e Return	CAGR Return			
Returns	Last 1 Month	Last 6 Months	Last 1 Year	Last 2 Years	Last 3 Years	Since Inception
Portfolio return	4.1%	20.3%	50.2%	30.2%	15.8%	10.2%

Note: Past returns are not indicative of future performance.



MANUFACTURE OF CHEMICALS AND CHEMICAL PRODUCTS

COMPUTER PROGRAMMING CONSULTANCY AND RELATED ACTIVITIES

Infrastructure Related Activities

CIVIL ENGINEERING

Others

MANUFACTURE OF ELECTRICAL EQUIPMENT

MANUFACTURE OF MOTOR VEHICLES TRAILERS AND SEMI-TRAILERS

MANUFACTURE OF BASIC METALS



Asset Classes	F&U	Actual
Listed Equities	60-100%	96.0%
Money Market Instruments	0-40%	4.0%

Portfolio Components

Security	Net Assets
TOP 10 EQUITY SECURITIES	
RELIANCE INDUSTRIES LTD.	6.8%
INFOSYS LTD.	4.5%
BHARTI AIRTEL LTD.	3.4%
TATA CONSULTANCY SERVICES LTD.	3.4%
LARSEN & TOUBRO LTD.	2.8%
INFO EDGE (INDIA) LTD.	2.4%
ICICI PRUDENTIAL IT ETF	2.2%
ULTRATECH CEMENT LTD.	2.2%
TATA STEEL LTD.	2.1%
GRINDWELL NORTON LTD.	2.0%
Others	64.2%
TOTAL	96.0%
CASH AND MONEY MARKET	4.0%
PORTFOLIO TOTAL	100.0%



**NIC Classification – Industrial sectors as defined under National Industrial Classification 2008

11%

9%

11%

27%

Accelerator (Closed Fund)

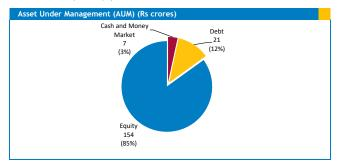
Investment Objective: To achieve capital appreciation by investing predominantly in equities, with limited investment in fixed income securities.

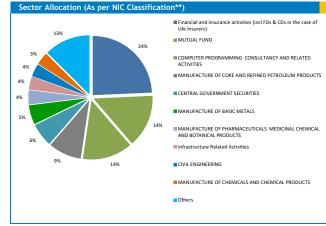
Investment Philosophy: The fund will target 80% investments in Equities and 20% investments in Government & other debt securities to meet the stated objectives.

Portfolio Return As on August 31, 20						ugust 31, 2021
Deturne	Absolut	e Return	CAGR Return			
Returns	Last 1 Month	Last 6 Months	Last 1 Year	Last 2 Years	Last 3 Years	Since Inception
Portfolio return	6.0%	15.5%	40.7%	19.1%	10.3%	11.4%
Benchmark*	7.1%	15.2%	41.5%	21.5%	12.9%	12.7%

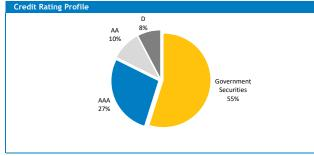
Note: Past returns are not indicative of future performance.

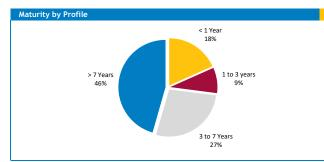
* Benchmark return has been computed by applying benchmark weightages on CRISIL Composite Bond Fund Index for Debt and Nifty 50 for Equity





**NIC Classification – Industrial sectors as defined under National Industrial Classification 2008





🖳 pnb MetLife

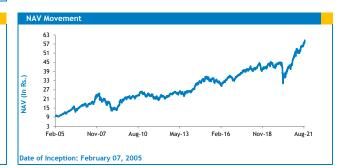
Milkar life aage badhaei.

As on August 31, 2021 SFIN No: ULIF00525/01/05ACCELERAT0117

Fund Details					
Fund Manager	Funds managed by the Fund Manager				
Shashikant Wavhal	Equity - 1 Deb	Equity - 1 Debt - 0 Balanced -3			
Deb Bhattacharya	Equity - 2 Debt - 8 Balanced -8				
AUM as on 31-08-2021	NAV as on 31-08-2021	Modified Duration (Debt and Money Market)			
Rs. 182 crore	Rs. 59.6005	4.5			

Asset Classes	F&U	Actual
Govt & Govt Guaranteed Secs	0-40%	6.4%
Infrastructure and Social Sector Secs	0-40%	0.3%
Listed Equities	60-95%	84.9%
Long Term Bonds	0-60%	4.9%
Short Term Bonds	0-35%	0.0%
Money Market Investments	0-40%	3.3%

Security	Rating	Net Assets
GOVERNMENT SECURITIES		
7.26% GOI 2029	Sovereign	2.9%
6.22% GOI 2035	Sovereign	1.4%
7.57% GOI 2033	Sovereign	1.3%
8.13% GOI 2045	Sovereign	0.6%
7.17% GOI 2028	Sovereign	0.1%
TOTAL		6.4%
CORPORATE BONDS		
SUNDARAM FINANCE LTD	AAA	1.8%
INDIABULLS HOUSING FINANCE LTD	AA	1.2%
DEWAN HOUSING FINANCE CORPN. LTD.	D	0.9%
EDELWEISS BHARAT BOND ETF -APRIL 2025	AAA	0.8%
L&T INFRA DEBT FUND LTD	AAA	0.3%
HOUSING DEVELOPMENT FINANCE CORPN. LTD.	AAA	0.2%
TOTAL		5.3%
TOP 10 EQUITY SECURITIES		
RELIANCE INDUSTRIES LTD.		8.2%
INFOSYS LTD.		7.2%
I C I C I BANK LTD.		6.3%
NIPPON INDIA BANK BEES ETF		3.6%
LARSEN & TOUBRO LTD.		3.5%
KOTAK BANKING ETF		3.4%
SBI NIFTY BANK ETF		3.4%
TATA CONSULTANCY SERVICES LTD.		3.2%
TATA STEEL LTD.		2.7%
BAJAJ FINANCE LTD.		2.5%
Others		40.9%
TOTAL		84.9%
CASH AND MONEY MARKET		3.3%
PORTFOLIO TOTAL		100.0%



Balancer (Closed Fund)

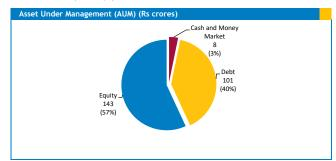
Investment Objective: To generate capital appreciation and current income, through a judicious mix of investments in equities and fixed income securities.

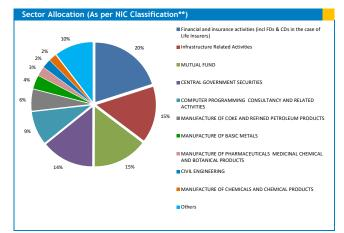
Investment Philosophy: The fund will target 50% investments in Equities and 50% investments in Government & other debt securities to meet the stated objectives.

Portfolio Return As on August 31, 202						ugust 31, 2021	
Deturne	Absolut	e Return	CAGR Return				
Returns	Last 1 Month	Last 6 Months	Last 1 Year	Last 2 Years	Last 3 Years	Since Inception	
Portfolio return	4.2%	11.1%	26.2%	12.6%	7.7%	9.5%	
Benchmark*	4.8%	11.0%	28.0%	16.7%	11.8%	11.2%	

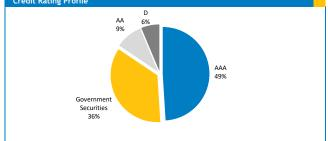
Note: Past returns are not indicative of future performance.

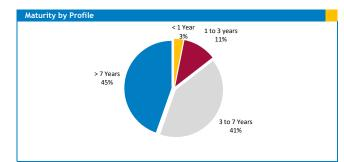
* Benchmark return has been computed by applying benchmark weightages on CRISIL Composite Bond Fund Index for Debt and Nifty 50 for Equity





**NIC Classification – Industrial sectors as defined under National Industrial Classification 2008 Credit Rating Profile





🖳 pnb MetLife

Milkar life aage badhaei

As on August 31, 2021 SFIN No: ULIF00425/01/05BALANCERFN117

Fund Details				
Fund Manager	Funds managed	by the Fund Manager		
Shashikant Wavhal	Equity - 1 Debt - 0 Balanced -3			
Deb Bhattacharya	Equity - 2 Debt - 8 Balanced -8			
AUM as on 31-08-2021	NAV as on 31-08-2021	Modified Duration (Debt and Money Market)		
Rs. 252 crore	Rs. 45.1359	5.4		

Asset Classes	F&U	Actual
Govt & Govt Guaranteed Secs	10-60%	14.1%
Infrastructure and Social Sector Secs	0-60%	13.1%
Listed Equities	35-65%	56.9%
Long Term Bonds	0-60%	12.6%
Short Term Bonds	0-35%	0.0%
Money Market Instruments	0-40%	3.2%

Portfolio Components		
-		
Security	Rating	Net Asset
TOP 10 GOVERNMENT SECURITIES		
8.13% GOI 2045	Sovereign	2.7%
7.26% GOI 2029	Sovereign	2.3%
9.23% GOI 2043	Sovereign	2.2%
8.17% GOI 2044	Sovereign	1.9%
6.22% GOI 2035	Sovereign	1.9%
6.19% GOI 2034	Sovereign	1.7%
5.77% GOI 2030	Sovereign	0.8%
7.95% GOI 2032	Sovereign	0.4%
7.35% GOI 2024	Sovereign	0.1%
8.4% GOI 2025	Sovereign	0.0%
Others		0.0%
TOTAL		14.1%
CORPORATE BONDS		
RURAL ELECTRIFICATION CORPN. LTD.	AAA	6.9%
POWER GRID CORPN. OF INDIA LTD.	AAA	4.1%
INDIABULLS HOUSING FINANCE LTD	AA	3.7%
SUNDARAM FINANCE LTD	AAA	2.6%
EDELWEISS BHARAT BOND ETF -APRIL 2025	AAA	2.5%
DEWAN HOUSING FINANCE CORPN. LTD.	D	2.5%
L&T INFRA DEBT FUND LTD	AAA	2.1%
HOUSING DEVELOPMENT FINANCE CORPN. LTD.	AAA	1.2%
TOTAL		25.7%
TOP 10 EQUITY SECURITIES		
RELIANCE INDUSTRIES LTD.		5.2%
INFOSYS LTD.		4.8%
KOTAK BANKING ETF		3.3%
SBI NIFTY BANK ETF		3.3%
I C I C I BANK LTD.		3.1%
NIPPON INDIA BANK BEES ETF		2.4%
LARSEN & TOUBRO LTD.		2.3%
TATA CONSULTANCY SERVICES LTD.		2.1%
ICICI PRUDENTIAL NIFTY BANK ETF		2.1%
BAJAJ FINANCE LTD.		2.0%
Others		26.5%
TOTAL		56.9%
		50,770
CASH AND MONEY MARKET		3.2%
PORTFOLIO TOTAL		100.0%



Moderator (Closed Fund)

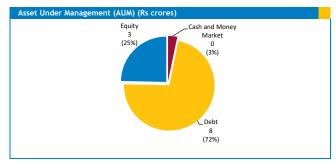
Investment Objective: To earn regular income by investing in high quality fixed income securities and to generate capital appreciation by investing a limited portion in equity.

Investment Philosophy: The fund will target 20% investments in Equities and 80% investments in Government & other debt securities to meet the stated objectives.

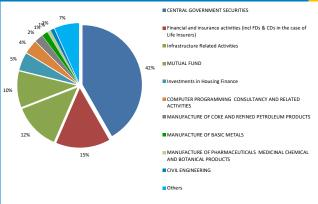
Portfolio Return As on August 31, 2021						
Deturne	Absolute Return		CAGR Return			
Returns	Last 1 Month	Last 6 Months	Last 1 Year	Last 2 Years	Last 3 Years	Since Inception
Portfolio return	2.3%	6.4%	12.2%	6.9%	6.1%	7.6%
Benchmark*	2.4%	6.9%	14.5%	11.7%	10.6%	9.2%

Note: Past returns are not indicative of future performance.

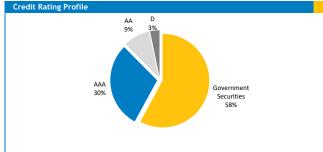
* Benchmark return has been computed by applying benchmark weightages on CRISIL Composite Bond Fund Index for Debt and Nifty 50 for Equity

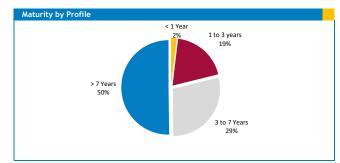






**NIC Classification – Industrial sectors as defined under National Industrial Classification 2008





🖳 pnb MetLife

Milkar life aage badhaei

As on August 31, 2021 SFIN No: ULIF00325/01/05MODERATORF117

Fund Details				
Fund Manager	Funds managed	by the Fund Manager		
Shashikant Wavhal	Equity - 1 Debt - 0 Balanced -3			
Deb Bhattacharya	Equity - 2 Debt - 8 Balanced -8			
AUM as on 31-08-2021	NAV as on 31-08-2021	Modified Duration (Debt and Money Market)		
Rs. 11 crore	Rs. 33.805	5.2		

Asset Classes	F&U	Actual
Govt & Govt Guaranteed Secs	10-60%	41.7%
Infrastructure and Social Sector Secs	0-60%	11.7%
Listed Equities	10-30%	24.7%
Long Term Bonds	0-60%	18.6%
Short Term Bonds	0-35%	0.0%
Money Market Investments	0-40%	3.3%

Portfolio Components		
Security	Rating	Net Assets
GOVERNMENT SECURITIES		
7.57% GOI 2033	Sovereign	14.4%
7.59% GOI 2026	Sovereign	9.6%
6.22% GOI 2035	Sovereign	8.5%
6.19% GOI 2034	Sovereign	4.2%
5.77% GOI 2030	Sovereign	2.6%
6.64% GOI 2035	Sovereign	2.2%
8.13% GOI 2021	Sovereign	0.2%
TOTAL		41.7%
CORPORATE BONDS		
L&T INFRA DEBT FUND LTD	ΑΑΑ	8.4%
INDIABULLS HOUSING FINANCE LTD	AA	6.6%
HOUSING DEVELOPMENT FINANCE CORPN. LTD.	AAA	4.9%
EDELWEISS BHARAT BOND ETF -APRIL 2025	AAA	4.8%
INDIAN RAILWAY FINANCE CORPN. LTD.	AAA	3.4%
DEWAN HOUSING FINANCE CORPN. LTD.	D	2.3%
TOTAL	_	30.3%
TOP 10 EQUITY SECURITIES		
RELIANCE INDUSTRIES LTD.		2.1%
INFOSYS LTD.		2.0%
I C I C I BANK LTD.		1.6%
ICICI PRUDENTIAL NIFTY BANK ETF		1.5%
KOTAK BANKING ETF		1.2%
NIPPON INDIA BANK BEES ETF		1.1%
LARSEN & TOUBRO LTD.		1.0%
BAJAJ FINANCE LTD.		0.9%
TATA CONSULTANCY SERVICES LTD.		0.9%
SBI NIFTY BANK ETF		0.8%
Others		11.7%
TOTAL		24.7%
CASH AND MONEY MARKET		3.3%
PORTFOLIO TOTAL		100.0%



Protector (Closed Fund)

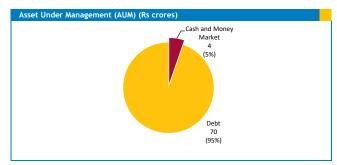
Investment Objective: To earn regular income by investing in high quality fixed income securities

Investment Philosophy: The fund will target 100% investments in Government & other debt securities to meet the stated objectives

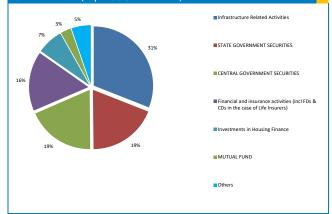
Portfolio Return	Portfolio Return As on August 31, 2021						
Datasa	Absolut	e Return	CAGR Return				
Returns	Last 1 Month	Last 6 Months	Last 1 Year	Last 2 Years	Last 3 Years	Since Inception	
Portfolio return	0.9%	4.0%	4.3%	3.5%	4.4%	6.4%	
Benchmark*	0.9%	4.1%	5.5%	8.2%	9.9%	7.4%	

Note: Past returns are not indicative of future performance.

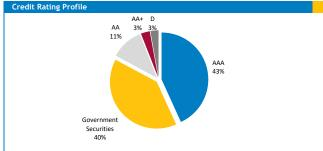
* Benchmark return has been computed by applying benchmark weightages on CRISIL Composite Bond Fund Index for Debt

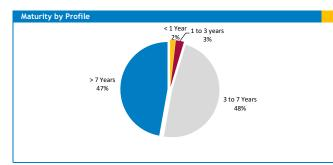






**NIC Classification – Industrial sectors as defined under National Industrial Classification 2008





🖳 pnb MetLife

Milkar life aage badhaei

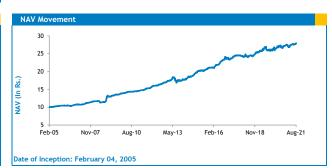
As on August 31, 2021 SFIN No: ULIF00225/01/05PROTECTORF117

Fund Details				
Fund Manager	Funds managed by the Fund Manager			
Deb Bhattacharya	Equity - 2 Debt - 8 Balanced -8			
AUM as on 31-08-2021	NAV as on 31-08-2021	Modified Duration (Debt and Money Market)		
Rs. 74 crore	Rs. 27.9454	5.1		

Asset Classes	F&U	Actual
Govt & Govt Guaranteed Secs	25-90%	37.5%
Infrastructure and Social Sector Secs	0-60%	31.0%
Long Term Bonds	10-60%	26.2%
Short Term Bonds	0-45%	0.0%
Money Market Investments	0-40%	5.3%

Portfolio Components

Security	Rating	Net Assets
GOVERNMENT SECURITIES		
8.96% SDL 2035	Sovereign	18.9%
8.24% GOI 2027	Sovereign	5.9%
7.17% GOI 2028	Sovereign	5.1%
8.83% GOI 2041	Sovereign	4.0%
5.77% GOI 2030	Sovereign	1.3%
6.19% GOI 2034	Sovereign	1.3%
9.23% GOI 2043	Sovereign	0.6%
7.26% GOI 2029	Sovereign	0.4%
TOTAL		37.5%
TOP 10 CORPORATE BONDS		
INDIABULLS HOUSING FINANCE LTD	AA	9.9%
INDIAN RAILWAY FINANCE CORPN. LTD.	AAA	8.9%
RURAL ELECTRIFICATION CORPN. LTD.	AAA	7.4%
N H P C LTD.	AAA	7.3%
L I C HOUSING FINANCE LTD.	AAA	7.1%
POWER GRID CORPN. OF INDIA LTD.	AAA	4.5%
SHRIRAM TRANSPORT FINANCE CO. LTD.	AA+	3.0%
EDELWEISS BHARAT BOND ETF -APRIL 2025	AAA	2.9%
N T P C LTD.	AAA	2.8%
DEWAN HOUSING FINANCE CORPN. LTD.	D	2.7%
Others		0.7%
TOTAL		57.2%
CASH AND MONEY MARKET		5.3%
PORTFOLIO TOTAL		100.0%



Back

lilkar life aage badhaein

SFIN No: ULIF00125/01/05PRESERVERF117

As on August 31, 2021

🖳 pnb MetLife

Preserver (Closed Fund)

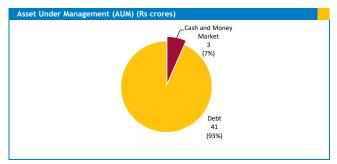
Investment Objective: To generate income at a level consistent with preservation of capital, through investments in securities issued or guaranteed by central and state Governments.

Investment Philosophy: The fund will target 100% investments in Government & Govt. Guaranteed Securities to meet the stated objectives

Portfolio Return As on August 31, 2021						
Determine	Absolut	e Return	CAGR Return			
Returns	Last 1 Month	Last 6 Months	Last 1 Year	Last 2 Years	Last 3 Years	Since Inception
Portfolio return	0.9%	3.2%	4.5%	6.3%	8.4%	6.6%
Benchmark*	1.1%	4.4%	6.5%	8.2%	10.3%	8.7%

Note: Past returns are not indicative of future performance.

* Benchmark return has been computed by applying benchmark weightages on ISEC Mibex for Government & Govt. Guaranteed Securities

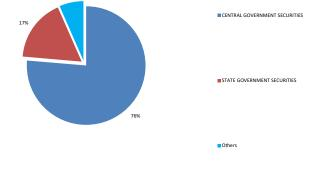


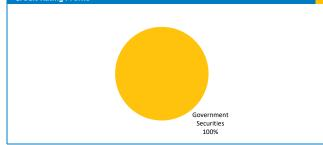


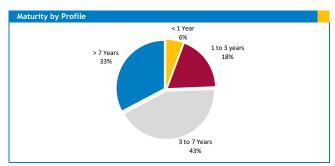
Asset Classes	F&U	Actual
Govt & Govt Guaranteed Secs	80-100%	93.4%
Money Market Investments	0-40%	6.6%

Security	Rating	Net Assets
TOP 10 GOVERNMENT SECURITIES		
7.69% GOI 2043	Sovereign	12.3%
7.35% GOI 2024	Sovereign	12.2%
6.18% GOI 2024	Sovereign	11.8%
5.63% GOI 2026	Sovereign	11.4%
5.22% GOI 2025	Sovereign	11.4%
5.15% GOI 2025	Sovereign	7.4%
8% SDL 2030	Sovereign	7.3%
5.77% GOI 2030	Sovereign	6.6%
8.39% SDL 2024	Sovereign	6.1%
6.5% SDL 2030	Sovereign	3.6%
Others		3.3%
TOTAL		93.4%
CASH AND MONEY MARKET		6.6%
PORTFOLIO TOTAL		100.0%











Milkar life aage badhaein

SFIN No: ULIF01721/12/10DISCONTINU117

As on August 31, 2021

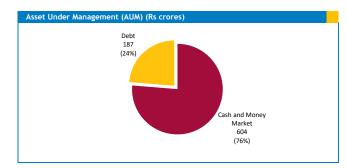
Discontinued Policy Fund

Investment Objective: To generate income at a level consistent with the preservation of capital, along with a minimum interest of 4% per annum.

Investment Philosophy: The fund will target 100% investments in Government & other debt securities to meet the stated objectives.

Portfolio Return					As on A	ugust 31, 2021	
Determine	Absolute Return		CAGR Return				
Returns	Last 1 Month	Last 6 Months	Last 1 Year	Last 2 Years	Last 3 Years	Since Inception	
Portfolio return	0.5%	2.2%	4.0%	4.2%	5.0%	6.5%	

Note: Past returns are not indicative of future performance.

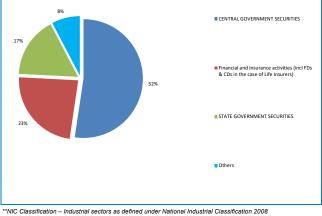


Fund Details Fund Manager Funds managed by the Fund Manager Deb Bhattacharya Equity - 2 | Debt - 8 | Balanced -8 AUM as on 31-08-2021 NAV as on 31-08-2021 Modified Duration (Debt and Money Market) Rs. 791 crore Rs. 19.6507 1.1

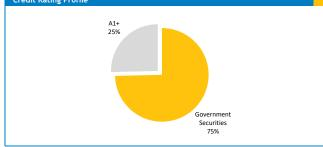
Asset Classes	F&U	Actual
Government Securities	0-25%	23.7%
Money Market Instruments	0-100%	76.3%

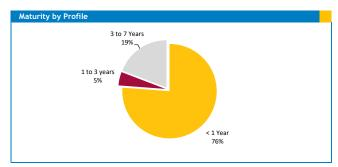
Security		Net Assets
GOVERNMENT SECURITIES		
6.17% GOI 2023	Sovereign	4.6%
7.98% SDL 2025	Sovereign	4.1%
7.89% SDL 2025	Sovereign	3.4%
7.99% SDL 2025	Sovereign	2.9%
8.29% SDL 2025	Sovereign	2.8%
8.08% SDL 2025	Sovereign	2.7%
7.27% GOI 2026	Sovereign	1.3%
5.15% GOI 2025	Sovereign	1.3%
5.95% SDL 2025	Sovereign	0.6%
TOTAL		23.7%
CASH AND MONEY MARKET		76.3%
PORTFOLIO TOTAL		100.0%

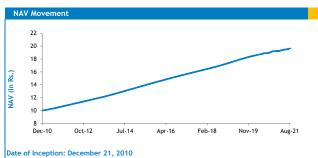




Credit Rating Profile







Back

Quantitative Indicators

- Standard Deviation (SD) It shows how much the variation or dispersion of a fund's daily returns has from its average. Lesser SD indicates that the daily returns are moving closer to the average. A higher SD indicates that daily returns are widely spread over a large range of value.
- Beta It indicates how the fund is performing relative to its benchmark. If beta of a fund is higher than its benchmark, which is considered 1, it indicates risk-return trade-off is better and vice-versa.
- Sharpe Ratio It measures the risk-reward ratio as it indicates whether higher returns come with higher or lower risk. Greater the ratio, better is the risk-adjusted performance.
- Average Maturity It is the weighted average period of all the maturities of debt securities in the portfolio.
- Modified Duration (MD) It is the measurable change in the value of a security in response to a change in interest rates.
- Bond yield Bond yield is the amount of return an investor realizes on a bond. Several types of bond yields exist, including nominal yield (interest paid divided by the face value of the bond) and current yield (annual earnings of the bond divided by its current market price). Yield to maturity (YTM), a popular measure where in addition to coupon return it also additionally incorporates price decline/increase to face value of the bond over the maturity period.

Macroeconomic Indicators

- Macroeconomics Macroeconomics is the branch of economics that studies the behavior and performance of an
 economy as a whole. It focuses on the aggregate changes in the economy such as unemployment, growth rate,
 gross domestic product and inflation. Macroeconomics analyzes all aggregate indicators that influence the
 economy. Government and corporations use macroeconomic models to help in formulating of economic policies
 and strategies.
- Gross Domestic Product (GDP) GDP is one of the primary indicators used to gauge the health of a country's economy. It represents the total value of all goods and services produced over a specific time period. It can be stated in real terms or nominal terms (which includes inflation).
- Gross value added (GVA) GVA is a productivity metric that measures the contribution to an economy, producer, sector or region. Gross value added provides a value for the amount of goods and services that have been produced, less the cost of all inputs and raw materials that are directly attributable to that production.
- Index of Industrial Production (IIP) The index represents the production growth of various sectors in India. The index focuses on mining, electricity and manufacturing. The ongoing base year for calculation of index is 2004-2005.
- HSBC Purchasers Managers' Index (PMI) Three types of indices Manufacturing, Services and Composite Index are published on a monthly basis after surveys of private sector companies. An index reading above 50 indicates an overall increase in that variable, while below 50 shows an overall decrease.
- Inflation Inflation measures the change in the prices of a basket of goods and services in a year. From a calculation standpoint, it is the percentage change in the value of the Wholesale Price Index (WPI) / Consumer Price Index (CPI) on a year-on-year basis. It occurs due to an imbalance between demand and supply, changes in production and distribution cost or increase in taxes on products. When economy experiences inflation, i.e. when the price level of goods and services rises, the value of currency reduces.



Macroeconomic Indicators

- Nominal interest rate Nominal interest rate is the interest rate that does not take inflation impact into account. It is the interest rate that is quoted on bonds and loans.
- Real interest rate Real interest rate adjusts for the inflation and gives the real rate of a bond or a loan.
- Monetary Policy Monetary policy is the macroeconomic policy laid down by the Central bank. It involves
 management of money supply and interest rates to achieve macroeconomic objectives like inflation, consumption,
 growth and liquidity. Depending on growth-inflation dynamics, the central bank can either pursue an easy or a
 tight monetary policy. An expansionary/easy/ accommodative monetary policy involves expansion of money
 supply, mainly by keeping interest rates low, to boost economic growth. A contractionary/tight monetary policy
 involves reduction in money supply to control inflation in the economy.
- Liquidity The Central bank of a country has to maintain an appropriate level of liquidity to help meet the credit demand of the country as well as maintain price stability. This is done by way of direct monetary policy tools such as policy rates and cash reserves to be maintained with it by banks. It is also done by indirect means such as Open market Operations (OMO) which involve sale and purchase of Government securities.
- Fiscal Deficit This takes place when India's expenditure rises than its revenue. To fill this gap, the Government raises debt by issuing Government/ sovereign bonds. Fiscal deficit is usually compared with GDP to understand the financial position of the country. Rising fiscal deficit to GDP ratio is not good for the country, which requires immediate attention to cut expenditure and/or increase the source of revenue.
- Current Account Deficit (CAD) Current account deficit is a measurement of a country's trade where the value of
 imports of goods and services as well as net investment income or transfer from abroad is greater than the value
 of exports of goods and services for a country. This indicates that the country is a net debtor of foreign currency,
 which increases the pressure on the country's existing foreign currency reserves. Current account surplus is the
 opposite of this.
- Investment In private investment, the funds come from a private, for-profit business. A few examples of private investment are a private company's manufacturing plant, a commercial office building, or a shopping mall. In public investment, the money exchanged comes from a governmental entity such as a city, state, country, etc. It would involve roads, airports, dams and other public infrastructure.

Market Indices

- Nifty 50 Index It is a well diversified 50 stock index accounting for 22 sectors of the economy. It is used for a variety of purposes such as benchmarking fund portfolios, index based derivatives and index funds.
- CRISIL Composite Bond Fund Index It seeks to track the performance of a debt portfolio that includes government securities and AAA/AA rated corporate bonds.

Fixed Income Indicators

- **Repo Rate** The rate at which the RBI lends money to commercial banks is called repo rate. It is an instrument of monetary policy. Whenever shortage of funds banks has, they can borrow from the RBI.
- Cash Reserve Ratio (CRR) CRR is the amount of funds which the banks need to keep with the RBI. If the RBI decides to increase the CRR, the available amount with the banks comes down. The RBI uses the CRR to drain out excessive money from the system.



Fixed Income Indicators

- Marginal Standing Facility (MSF) It is a rate at which the RBI provides overnight lending to commercial banks over and above the repo window (repo rate). The interest rate charged is higher than the repo rate and hence it is used when there is considerable shortfall in liquidity.
- Statutory Liquidity ratio (SLR) In India, commercial banks are required to maintain a certain percentage of their total deposits (net demand and time liabilities) in notified Government securities to ensure safety and liquidity of deposits. This percentage is known as the SLR rate. If the RBI or Central Bank reduces the SLR rate, it means that higher liquidity will be available to banks for their lending activity and vice-versa.

Others

- Goods and Services Tax (GST) The GST is one of the biggest indirect tax reforms, with an aim to make India one unified common market. It is a single tax on the supply of goods and services, right from the manufacturer to the consumer. Credits of input taxes paid at each stage will be available in the subsequent stage of value addition, which makes GST essentially a tax only on value addition at each stage. The final consumer will thus bear only the GST charged by the last dealer in the supply chain, with set-off benefits at all the previous stages.
- Foreign institutional investors (FIIs) FIIs are those institutional investors who invest in the assets belonging to a different country other than that where these organizations are based. These are the big companies such as investment banks, mutual funds etc, which invest considerable amount of money in Indian equity and fixed income markets, and consequently have a strong bearing on the respective market movement and currency.
- Domestic institutional investors (DIIs)- DIIs are those institutional investors who undertake investment in securities and other financial assets of the country they are based in. Institutional investment is defined to be the investment done by institutions or organizations such as banks, insurance companies, and mutual fund houses in the financial or real assets of a country.
- Emerging market (EM) economy- An emerging market economy describes a nation's economy that is progressing toward becoming more advanced, usually by means of rapid growth and industrialization. These countries experience an expanding role both in the world economy and on the political frontier.
- Organization of the Petroleum Exporting Countries (OPEC)- The OPEC was formed in 1960 to unify and coordinate members' petroleum policies. This was aimed at ensuring the stability of oil markets in order to secure an efficient, economic, and regular supply of petroleum to customers as well as a steady income to producers with a fair return. Members of OPEC include Iran, Iraq, Syria, Kuwait, Saudi Arabia, Bahrain, Qatar, the United Arab Emirates (or UAE), Oman, and Yemen. The OPEC countries produce 40% of the world's crude oil.
- Federal Open Market Committee (FOMC)- The FOMC is the monetary policymaking body of the Federal Reserve System. The FOMC is composed of 12 members seven members of the Board of Governors and five of the 12 Reserve Bank presidents.
- International Monetary Fund (IMF)- The IMF, formed in 1945, is an international organization of 189 countries, headquartered in Washington, D.C. The key objectives include fostering global monetary cooperation, securing financial stability, facilitating international trade, promoting high employment and sustainable economic growth, and reducing poverty around the world.

Our Popular Products

ULIP	
• PNB MetLife Smart Platinum Plus UIN : 117L125V01	A whole life protection and savings oriented unit linked insurance plan - which offers life insurance cover to protect your family in case of your unfortunate demise and provides you with tailor-made solutions to achieve your goals, including an option where wealth creation doesn't take a back seat even during Critical Illness. With Smart Platinum Plus, boost your fund value with Return of FMC at the end of 6th year and Fund Booster at the end of 10th year and create a personalized wealth plan with your choice of 11 fund options and 2 portfolio strategies.
PNB MetLife Smart Platinum UIN : 117L066V03 Traditional Products	A Unit Linked Whole life plan for your changing life stage needs. Along with 6 Unit Linked Funds & investment strategies like auto rebalancing and Systematic Transfer Option, this plan has free unlimited switches online, which allows you to manage your investments with changing market conditions.
PNB MetLife Mera Term Plan Plus	A protection plan that provides you and your family with a comprehensive life
UIN: 117N126V01	coverage at a very nominal cost. The plan offers you flexibility to choose protection against Death, Critical illness, Disability and Terminal illness along with various additional options like spouse coverage & whole life protection. You can also customize your coverage with various cover enhancement options available in the plan.
 PNB MetLife Guaranteed Future Plan UIN:117N124V02 	A Guaranteed benefit plan that provides you the flexibility to receive benefits as lumpsum or income through 4 different plan options. The plan offers guaranteed lumpsum benefit ranging from 119% to 356% of total premiums payable & Guaranteed Income ranging from 103% to 245% of Annualised premium. Additionally, the products has a high premium reward ranging from 4% to 12% of the Annualised premium for premium payment of 30 K & above. There are more flexibilities like option to take income in monthly or half- yearly instalments, income payout on special occasions like Birthday/Anniversaries.
• PNB MetLife Super Saver Plan UIN : 117N123V02	This plan helps you accumulate your savings and provides a long term financial protection for you and your family. It provides a flexibility to receive your bonuses in the form of lumpsum or income and additionally offers WOP on death or CI to ensure that your goals are not compromised in case of critical illness or an untimely demise.
• PNB MetLife Century Plan UIN :117N129V01	PNB MetLife Century Plan is a participating plan that helps with lifelong, tax- free income upto age 100 years, starting from the 1st year itself , cash bonuses at various life stages and a second source of income for your retirement years. This plan offers you the flexibility to opt for three income options depending on one's needs- 1) Super Income option: the cash bonuses (if declared) will be paid from the first month or year onward and a lumpsum benefit will be paid at maturity. There is minimum guarantee on cash bonuses @10%of the annualized premium paid during the premium payment term.; 2) Smart Income option: the cash bonuses will be paid from the first month or year onwards based on the income mode selected and a lumpsum benefit will be paid at maturity. 3) Future income option: Cash bonuses will be paid from 15th year of policy year along with simple reversionary bonus if declared during first 14 years of the policy. There is minimum guarantee on cash bonuses 30% of annualized premium for a fixed period of 20 or 30 years. The payouts date can be decided as per your requirement. Moreover, you can also ensure that the income continues for your loved ones even in case of your unforeseen demise with the 'Family Care' option.
• PNB MetLife Guaranteed Savings Plan UIN: 117N096V03	A Guaranteed benefit plan that provides you the flexibility to choose your premium payment term and policy term, while providing guaranteed lump sum benefit at maturity to help you meet your goals. Additionally, Guaranteed Additions upto 10% p.a. on cumulative premiums are added to the policy with every premium payment.
• PNB MetLife Mera Term Plan UIN: 117N092V03	A customizable protection plan which gives the option to stay protected till age 99. Four pay out options and coverage for spouse make it a truly flexible offering. Additional protection is also available through riders.



AboutUs



Milkar life aage badhaein

PNB MetLife India Insurance Company Limited (PNB MetLife) is one of the fastest growing life insurance companies in the country, having as its shareholders, MetLife International Holdings LLC. (MIHL), Punjab National Bank Limited (PNB), Jammu & Kashmir Bank Limited (JKB), M. Pallonji and Company Private Limited and other private investors, with MIHL and PNB being the majority shareholders. PNB MetLife has been present in India since 2001.

PNB MetLife brings together the financial strength of a leading global life insurance provider, MetLife, Inc., and the credibility and reliability of PNB, one of India's oldest and leading nationalised banks. The vast distribution reach of PNB together with the global insurance expertise and product range of MetLife makes PNB MetLife a strong and trusted insurance provider.

PNB MetLife is present in over 109 locations across the country and serves customers in more than 8,000 locations through its bank partnerships with PNB, JKB and Karnataka Bank Limited.

PNB MetLife provides a wide range of protection and retirement products through its Agency sales of over 6,000 financial advisors and multiple bank partners, and provides access to Employee Benefit plans for over 1,200 corporate clients in India. The company continues to be consistently profitable and has declared profits for last five Financial Years.

For more information, visit www.pnbmetlife.com

Contact Us

Customer Helpline No.

1800-425-6969 (Toll Free) (Within India only) IVR available 24*7 with your policy details indiaservice@pnbmetlife.co.in

Email

SMS HELP to 5607071 (Special SMS Charges Apply)

PNB MetLife India Insurance Company Limited Registered office address: Unit No. 701, 702 & 703, 7th Floor, West Wing, Raheja Towers, 26/27 M G Road, Bangalore-560001, Karnataka. IRDAI Registration number 117 CI No: U66010KA2001PLC028883

For more details on risk factors, terms and conditions, please read product sales brochure carefully before concluding a sale.

Unit-Linked Life Insurance products are different from the traditional insurance products and are subject to the risk factors.

The premium paid in Unit-Linked Life Insurance Policies are subject to investment risks associated with capital markets and the NAVs of the Units may go up or down based on the performance of Fund and factors influencing the capital market and the insured is responsible for his/her decisions.

The name of the Insurance Company (PNB MetLife India Insurance Company Limited) and the name of the Unit-Linked Life Insurance contract does not in any way indicate the quality of the contract, its future prospects or returns.

Please know the associated risks and the applicable charges, from your Insurance agent or the Intermediary or the Policy Document.

The various Funds offered are the names of the Funds and do not in any way indicate the quality of these plans, their future prospects and returns. The Unit-Linked Funds don't offer a guaranteed or assured return.

The premium shall be adjusted on the due date even if it has been received in advance.

The fund update provided by PNB MetLife India Insurance Company Limited ("PNB MetLife") is for general informational purposes only. This information is not intended as investment advice, or as an endorsement, recommendation or sponsorship of any company, security, or fund. The opinions and analyses included in the information are based from sources believed to be reliable and written in good faith, but no representation or warranty, expressed or implied is made as to their accuracy, completeness or correctness. PNB MetLife cannot and do not assess or guarantee the suitability or profitability of any particular investment, or the potential value of any investment or informational source. You should seek the advice of a qualified securities professional before making any investment. The information contained herein does not suggest or imply and should not be construed, in any manner, a guarantee of future performance. Past performance does not guarantee future results.

"The products on Nifty 50 Index is not sponsored, endorsed, sold or promoted by India Index Services & Products Limited (IISL). IISL does not make and expressly disclaims any representation or warranty, express or implied (including warranties of merchantability or fitness for particular purpose or use) regarding the advisability of investing in the products linked to Nifty 50 Index or particularly in the ability of the Nifty 50 Index to track general stock market performance in India. Please read the full Disclaimers in relation to the Nifty 50 Index in the Offer Document / Prospectus / Information Statement".

Indices provided by CRISIL: CRISIL Indices are the sole property of CRISIL Limited (CRISIL). CRISIL Indices shall not be copied, retransmitted or redistributed in any manner for any commercial use. CRISIL has taken due care and caution in computation of the Indices, based on the data obtained from sources, which it considers reliable. However, CRISIL does not guarantee the accuracy, adequacy or completeness of the Indices and is not responsible for any errors or for the results obtained from the use of the Indices. CRISIL especially states that it has no financial liability whatsoever to the users of CRISIL Indices.

Compound annual growth rate (CAGR) is rounded to nearest 0.1%

"The marks "PNB" and "MetLife" are the registered trademarks of Punjab National Bank and Metropolitan Life Insurance Company, respectively. PNB MetLife India Insurance Company Limited is a licensed user of these marks".

Call us Toll-free at 1-800-425-6969, Website: www.pnbmetlife.com, Email: indiaservice@pnbmetlife.co.in. or write to us at 1st Floor, Techniplex -1, Techniplex Complex, Off Veer Savarkar Flyover, Goregaon (West), Mumbai - 400062. Phone: +91-22-41790000, Fax: +91-22-41790203. AD-F/2021-22/383.

BEWARE OF SPURIOUS PHONE CALLS AND FICTIOUS /FRAUDULENT OFFERS!

• IRDAI is not involved in activities like selling insurance policies, announcing bonus or investment of premiums. Public receiving such phone calls are requested to lodge a police complaint.